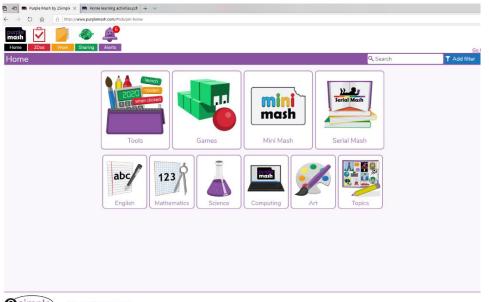
Dear Parents and Carers,

We hope that you are well and staying safe during this difficult time. As you are already aware, the children were given three weeks worth of work to complete at home whilst the school is closed. Now that three weeks is almost over, we will be setting new pieces of work via Purple Mash.

Purple Mash hosts an exciting range of curriculum-focused activities, creative tools, programs and games to support and inspire learning.



2 simple Raising standards through creativity.

Children should already have their log in details from the packs given out to them before the school closure. Please contact the school office if this is not the case.

We appreciate that some families will be giving the children a break as we are currently in what would have been the Easter Holidays. However, we will be setting work from the week beginning 13th April. From the week beginning 20th April, children are expected to complete all tasks set. Teachers will be setting the following pieces of work for their class:

- One writing task every day
- One chapter of a story and quiz every day
- Two pieces of topic/ Science work per week
- Year 1 will also be set a daily phonics activity

At the beginning of the next week, all previous tasks will be stored in your pupil folder for you to keep.

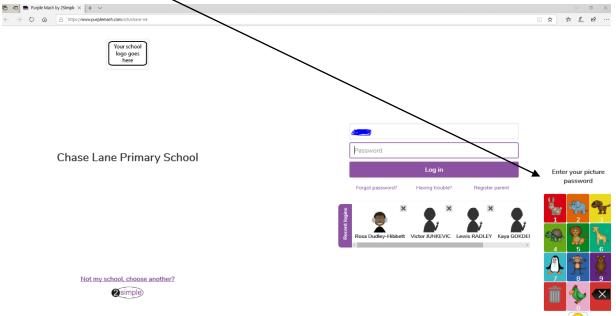
Two Mathletics tasks will continue to be set on a daily basis.

The following pages show clear instructions of how children should access this work on the Purple Mash website.

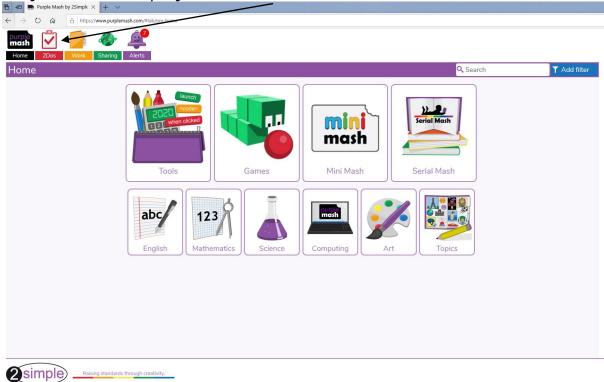
The children have full access to the Purple Mash website and if they wish, they can complete other tasks as well.

Purple Mash instructions

1. Login to purple mash using the web address on your login card. You can either type in your password numerically or use the animal buttons below.



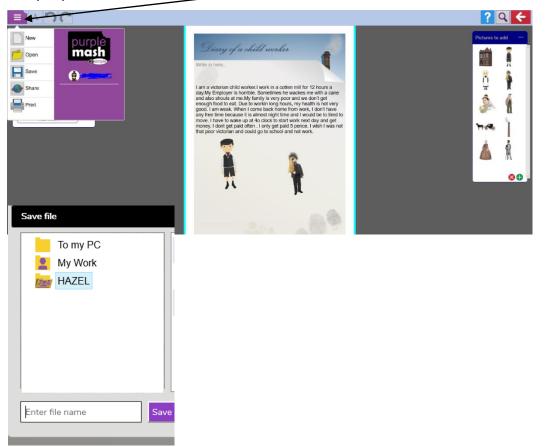
2. Once you login you should see this screen. Click on the 2Do button found on the top left hand corner.



- 3. Your 2Do list will show all the work that your teacher has set for you.
- To begin, click on the start button next to the activity.

🖻 📾 🚍 Purple Mash by Zšimpli X + V		
$\leftarrow \ \rightarrow \ \mho$	A https://www.purplemash.com/#todos	
Purple Vork Sharing Avis Carlos		
Red and the Jurges Astronols	2do: Chapter Ned's class i having fun planting carrots. But there is something strange in the garden. I Start	
Ned and the Detectives	2do: Chapter 2 Read through chapter 2. Remember to sound out any unknown words :) i Start	
	2do: Chapter 2: Quiz Well done for reading chapter 2! What can you remember? Can you answer all three questions? istart	
80	2do: Describing Toys Describe your favourite toy. What material is it made of? What can it do? Why is it your favourite toy? is start	

4. Once you have finished your work, click on the 3 white lines in the purple box and select save_____



5. Go back to your 2Dos. Select the task you have just saved and click on 'Hand in'. Leave a written or audio comment for your teacher. You can also continue your work by clicking on 'Continue work'. Once you have handed your work in, you cannot edit it.

R.	2do: Victorian Child Worker	
	Write a diary entry as if you are a Victorian Child Worker.	
與咒	Continue Work 🖆 Hand In	
Hand in 2do X		
Leave a note for your teacher		
☺▲☆☆☆☆♡		
	Ok Cancel	
Hand in 2do	cord x ind all my	
writing targ		
	Done Cancel	

6. Once your teacher has reviewed your work and commented, their comment will appear under yours on your 2Do page and the task will turn green.

